# MapIT (developed by AHRQ\*)

# Introduction to Mapping Tool 2015 ICD-9-CM and ICD-10-CM/PCS





\*http://www.qualityindicators.ahrq.gov/resources/Toolkits.aspx

#### Introduction

- □ Ginger Cox, RHIT, CCS, ICD-9/10 Coding and Conversion Analyst, University of California, Davis Center for Health Care Policy and Research
- □ Denise Love, Executive Director/Project Manager, National Association of Health Data Organizations (NAHDO)
- Patrick Romano, MD, MPH, FACP, FAAP, Professor of Medicine and Pediatrics, University of California, Davis Center for Health Care Policy and Research

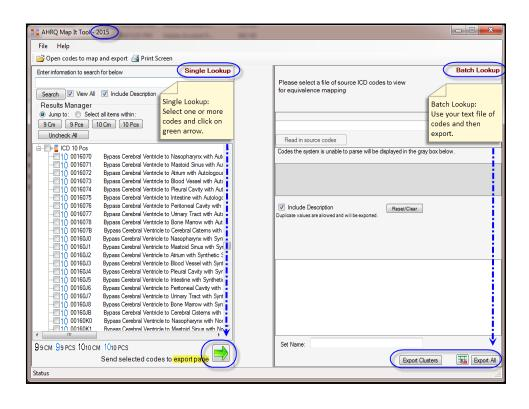
#### Overview

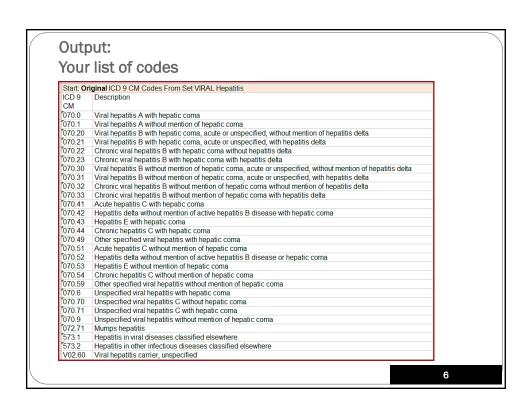
- Introduction
- About the Tool
- Short Review of Mapping Logic
- Understanding the GEM Flags
- Mapping Examples
- Mapping Changes FY 2014 and FY 2015
- □ Single and Batch Mode, and Output
- Demonstration
- Summary

3

#### **About the Tool**

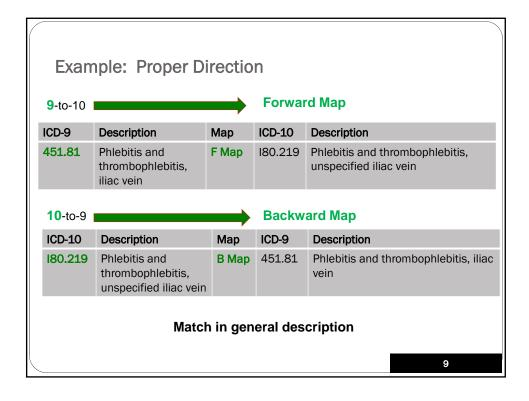
- Mapping tool "MapIT" based on General Equivalence Mapping (GEMs), FY 2014 and FY 2015
  - Provide all plausible translation alternatives with forward, backward, reverse forward, and reverse backward translations
  - □ ICD-9-CM to ICD-10-CM (diagnosis and external causes)
  - □ ICD-9-CM to ICD-10-PCS (procedures)
- Enhancements
  - □ Two Panes: Single Lookup and Batch Lookup.
  - □ Output will reflect if it is mapping from 9-to-10 or 10-to-9
- Mapping Tool is FREE and offered by AHRQ
  - □ Tool is available on AHRQ website http://www.qualityindicators.ahrq.gov/resources/Toolkits.aspx

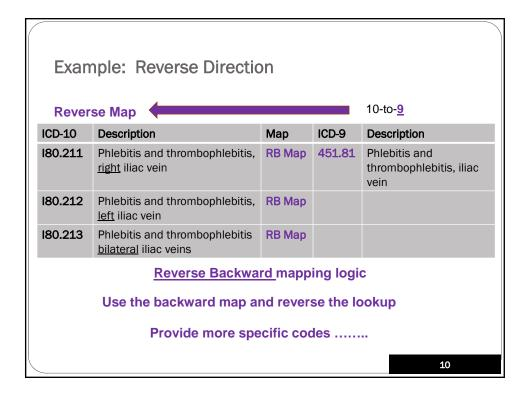




	ICD-10 Codes Identified Through Forward and Rev											
ICD-9 Code	Description	Map Type	ICD-10 Code	Description	Approx	No Map	Combo	Scenario	Choice	Add	Delete	Comment
070.0	Viral hepatitis A with hepatic come	F Mao	B15.0	Hepatitis A with hepatic coma	0	0	0	0	0			
											7	
070.1	Viral hepatitis A without mention of hepatic coma	F Map	B15.9	Hepatitis A without hepatic coma	0	0	0	0	0			
070.20	Viral hepatitis B with hepatic come, acute or	F Map	B16.2	Acute hepatitis B without delta-agent with	1	0	0	0	Ó			
VIV.20	unspecified, without mention of hepatitis delta	гмар	D10.2	hepatic coma	'	ı °	٥		۷			
070.20	Viral hepatitis B with hepatic coma, acute or unspecified, without mention of hepatitis delta	F Map	B19.11	Unspecified viral hepatitis B with hepatic coma	1	0	0	0	0			
070.21	Viral hepatitis B with hepatic coma, acute or unspecified, with hepatitis delta	F Map	B16.0	Acute hepatitis B with delta-agent with hepatic coma	1	0	0	0	0			
070.31	Viral hepatitis B without mention of hepatic coma, acute or unspecified, with hepatitis delta	F Map	B16.1	Acute hepatitis B with delta-agent without hepatic coma	1	0	0	0	0			
070.32	Chronic viral hepatitis B without mention of hepatic coma without mention of hepatitis delta	F Map	B18.1	Chronic viral hepatitis B without delta-agent	1	0	0	0	0			
070.33	Chronic viral hepatitis B without mention of hepatic coma with hepatitis delta	F Map	B18.0	Chronic viral hepatitis B with delta-agent	1	0	0	0	0			

S	tage 2:											
	_	Codo	o fro	on Ctoro 1 to find mo	ر دم ار	OD (	000	400				
IV	iab new icp-ro	Code	5 110	m Stage 1 to find mo	ren	CD-S	1 00	ues				
S	tage 3:											
	•											
l V	lap new ICD-9 C	codes	from	ı Stage 2 to find more	e ICI	D-10	) Co	des				
Péngo 2:	Naw ICD O Codes Identified Through	Doclayord o	nd Dovorce	Forward Mapping from Stage 1 ICD-10 Codes								
	Description	Map Type		Description	Approx	No Map	Combo	Scenario	Choice	Add De	elete	Comment
Code			Code									
078.5	Cytomegaloviral disease	В Мар	B25.1	Cytomegaloviral hepatitis	1	0	1	1	1			
573.8	Other specified disorders of liver	B Map	K77.	Liver disorders in diseases classified elsewhere	1	0	0	0	0			
				Backward Mapping from Stage 2 ICD-9 Codes								
	Description	Map Type		Description	Approx	No Map	Combo	Scenario	Choice	Add De	elete	Comment
Code	0.1 1.1.1	DD 14	Code		L.,							
	Cytomegaloviral disease		B25.0	Cytomegaloviral pneumonitis	1	0		1	1			
	Cytomegaloviral disease		B25.2	Cytomegaloviral pancreatitis	1	0		0	0			
	Cytomegaloviral disease Cytomegaloviral disease	RB Map F Map	B25.8 B25.9	Other cytomegaloviral diseases  Cytomegaloviral disease, unspecified	1	0	_		0			
0.010	Cytomegaloviral disease	г мар	DZ0.9	Cytornegaloviral disease, unspecified	'	U	U	U	U			
73.8	Other specified disorders of liver	F Map	K76.1	Chronic passive congestion of liver	1	0	0	0	0			
	Other specified disorders of liver	RB Map	K76.5	Hepatic veno-occlusive disease	1	0						
	Other specified disorders of liver	F Map	K76.89	Other specified diseases of liver	1	0	0	0	0			
	·			-								
											Ī	
										8	3	
_												





	GEM Flags: What do they tell you?										
Stage 1	Stage 1: ICD-10 Codes Identified Through Forward and Reverse Backward Mapping from Original ICD-9 Codes										
ICD-9 Code		Map Type		Description	Арргох	No Map	Combo	Scenario	Choice	Add Delet	e Comment
070.0	Viral hepatitis A with hepatic coma	F Map	B15.0	Hepatitis A with hepatic coma	0	0	0	0	0		
070.1	Viral hepatitis A without mention of hepatic coma	F Map	B15.9	Hepatitis A without hepatic coma	0	0	0	0	0		
070.20	Viral hepatitis B with hepatic coma, acute or unspecified, without mention of hepatitis delta	F Map	B16.2	Acute hepatitis B without delta-agent with hepatic coma	1	0	0	0	0		
7070.20	Viral hepatitis B with hepatic coma, acute or unspecified, without mention of hepatitis delta	F Map	B19.11	Unspecified viral hepatitis B with hepatic coma	1	0	0	0	0		
070.21	Viral hepatitis B with hepatic coma, acute or unspecified, with hepatitis delta	F Map	B16.0	Acute hepatitis B with delta-agent with hepatic coma	1	0	0	0	0		
070.31	Viral hepatitis B without mention of hepatic coma, acute or unspecified, with hepatitis delta	F Map	B16.1	Acute hepatitis B with delta-agent without hepatic coma	1	0	0	0	0		
070.32	Chronic viral hepatitis B without mention of hepatic coma without mention of hepatitis delta	F Map	B18.1	Chronic viral hepatitis B without delta-agent	1	0	0	0	0		
070.33	Chronic viral hepatitis B without mention of hepatic coma with hepatitis delta	F Map	B18.0	Chronic viral hepatitis B with delta-agent	1	0	0	0	0		
										11	

#### **GEM Flag: Exact Match** ICD-9 Desc ICD10 Desc Approx No Comb Scenario Choice Мар 453.1 Thrombo 182.1 Thrombo 0 0 0 0 0 -phlebitis -phlebitis migrans migrans ☐ The <u>Approximate</u> Flag: code O means exact match. ■ Business rule: □ Do you take them as face-value? □ Do you want to evaluate these exact-matches as well? 12

# **GEM Flag: Approximate Match**

ICD-9	Desc	ICD10	Desc	Approx	No Map	Comb	Scenario	Choice
518.53	Acute and chronic resp failure following surgery	J96.20	Acute and chronic resp failure with hypoxia	1	0	0	0	0

- ☐ The <u>Approximate</u> Flag: code 1 means approximate match in descriptions.
- Business rule:
  - □ How will these descriptions affect your project or study?

13

## **GEM Flag: No Map**

ICD-9	Desc	ICD10	Desc	Approx	No Map	Comb	Scenario	Choice
707.25	Pressure ulcer, unstageable	NoDx	No Dx	1	1	0	0	0

- ☐ The No Map Flag: code 1 means there are no codes to match the description (often found in the proper direction).
- Business rule:
  - □ Are there any other codes to consider?
  - □ Consider reverse map to find additional codes?

GEN	/I Flag: Exa	mple o	of "No N	<b>Лар</b> "
ICD9	Description	Мар	ICD10	Description
707.25	Pressure Ulcer, unstageable	F Map	No DX	No DX
		RB Map	L89.000	Pressure ulcer, unstageable, unspec. elbow
		RB Map	L89.010	Pressure ulcer, unstageable, right elbow
		RB Map	L89.020	Pressure ulcer, unstageable, left elbow
		RB Map	L89.100	Pressure ulcer, unstageable, unspec. back
		RB Map	L89.110	Pressure ulcer, unstageable, rt.upper back
		RB Map	L89.120	Pressure ulcer, unstageable, lt.upper back
		RB Map	L89.130	Pressure ulcer, unstageable, rt.lower back
		RB Map	L89.140	Pressure ulcer, unstageable, lt.lower back
		RB Map	L89.1xx	Many, many more!

**GEM Flag: Combination** 

Source: 415.11 latrogenic pulmonary embolism and infarction

ICD10 Target	Description	Approx	No Map	Comb	Scenario	Choice
T80.0xxA	Air embolism following infusion, transfusion, therapeutic injection, initial encounter	1	0	1	1	1
126.90	Septic pulmonary embolism without acute cor pulmonale	1	0	1	1	2
126.99	Other pulmonary embolism without acute cor pulmonale	1	0	1	1	2

- ☐ The <u>Combination Flag</u>: code <u>1</u> means it takes more than one target code to satisfy all the meaning of the source code.
- ☐ Business rule:
  - □ Do you want to capture all choices or are you limited to one choice?

## **GEM Flag: Example of Combination Clusters**

Scenario	Choice	ICD-10	Description
1	1	T80.0xxA	Air embolism following infusion, transfusion, therapeutic injection, initial encounter
1	2	126.90	Septic pulmonary embolism without acute cor pulmonale
Scenario	Choice	ICD-10	Description
Scenario 1	Choice 1	ICD-10 T80.0xxA	Description Air embolism following infusion, transfusion, therapeutic injection, initial encounter
			Air embolism following infusion, transfusion,

Source: 415.11 latrogenic pulmonary embolism and infarction

1,

# Diagnosis Mapping Example Severe Sepsis with septic shock

3 codes	ICD-9-CM	
038.9	Unspecified septicemia	(Infection)
995.92	Severe sepsis	(Condition)
785.52	Septic shock	(Condition)

2 codes	ICD-10-CM	
A41.9	Sepsis, unspecified organism	(Infection)
R65.21	Severe sepsis with septic shock	(Condition)

#### ICD-10-CM has more combination codes.

Condition + Site/Symptom + Attribute about the diagnosis.

# Procedure Mapping Example Partial Gastrectomy with anastomosis to jejunum

1 code	ICD-9-CM (volume 3)
43.7	Partial gastrectomy with anastomosis to jejunum

2 codes	ICD-10-PCS
ODB60ZZ	Excision of stomach, open approach
OD160ZA	Bypass stomach to jejunum, open approach

ICD-10-PCS will not have combination codes.

Every objective and approach must have a <u>separate</u> code for each site.

19

# Vague ICD-9-CM Procedure <u>Procedure on single vessel – Beware!</u>

1 code	ICD-9-CM		
00.40	Procedure on single vessel		
Codes	ICD-10-PCS (1,156 distinct codes on every vessel)		
027	Dilation on vessels in heart and aorta (left, right, bilateral)		
037	Dilation on arteries in upper extremities & upper diaphragm		
047	Dilation on arteries in lower extremities & below diaphragm		
057	Dilation on veins in upper extremities & upper diaphragm		
067	Dilation on veins in lower extremities & below diaphragm		
More	More codes for extirpation and excision on every vessel		

# Mapping Result: Will require team discussion

#### Mapping did not result in ICD-10-CM codes with coma.

ICD-9-CM	Description	ICD-10-CM	Description
070.42	Hepatitis delta with hepatic coma	B17.0	Acute delta (super) infection of hepatitis B carrier
070.43	Hepatitis E with hepatic coma	B17.2	Acute Hepatitis E
070.44	Chronic hepatitis C with hepatic coma	B17.8	Chronic viral hepatitis C

#### Look up in ICD-10-CM codebook for codes with coma.

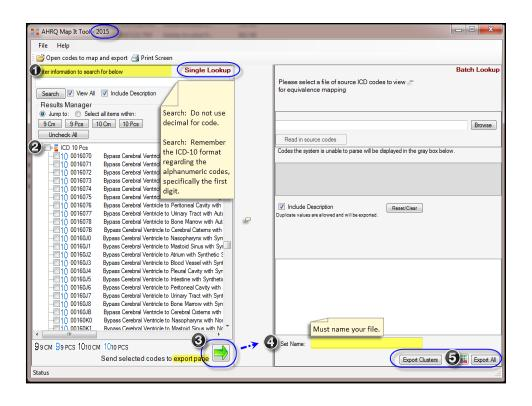
ICD-10-CM	Look up in the ICD-10-CM for hepatic coma	
K72.01	Acute & subacute hepatic failure with coma	
K72.11	Chronic hepatic failure with coma	
K72.91	Hepatic failure, unspecified with coma	

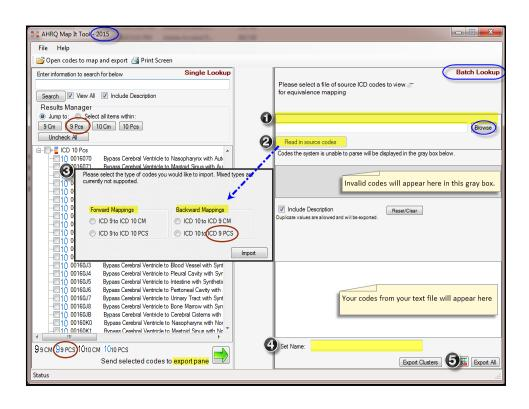
21

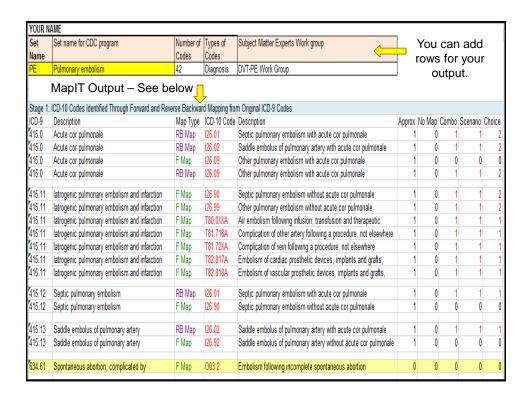
# MapIT New Changes: FY 2014 (effective 10/1/2013)

Actions	Diagnosis or Procedure	How many?
New codes	Diagnosis	0
Deleted codes	Diagnosis	9
Description changes	Diagnosis	28
Mapping changes - GEM	Diagnosis	15
New codes	Procedure	7
Deleted codes	Procedure	3
Description changes	Procedure	8
Mapping changes - GEM	Procedure	13

MapIT New Changes: FY 2015 (effective 10/1/2014)					
Actions	Diagnosis or Procedure	How many? 211			
Mapping Changes	Diagnosis 9-10	2			
Mapping Changes	Diagnosis 10-9	24			
Mapping/Cluster Changes	Diagnosis 9-10	9			
Mapping/Cluster Changes	Diagnosis 10-9	56			
Mapping Changes	Procedure 9-10	34			
Mapping Changes	Procedure 10-9	36			
Mapping/Cluster Changes	Procedure 9-10	50			
Mapping/Cluster Changes	Procedure 10-9	0			
		23			





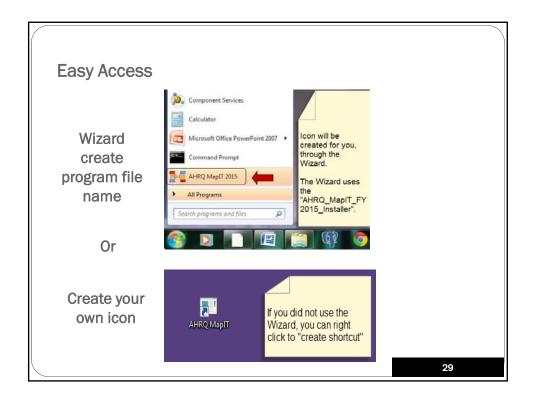


### **How to Download MapIT**

- http://www.qualityindicators.ahrq.gov/resources/Toolkits.aspx
- □ Under Toolkits, go to "MapIT Tool"
- MapIT Tool Zip File: Open or Drag and Drop into your folder
  - □ MapIT\_FY\_Comp\_2\_1\_120
- Click on the above folder and the following will appear
  - □ MapIT\_FY12\_2\_1\_120 (old with three panes)
  - □ MapIT\_FY13\_2\_1\_120 (old with three panes)
  - □ MapIT\_FY15\_2\_1\_120 (new with two panes friendly)

27

#### How to Run the Application Type Files 12/3/2014 8:44 AM File folder ■ Ahrq.Mapped.Ui 11/26/2014 2:00 PM Application 350 KB Ahrq.Mapped.Ui.exe 11/26/2014 2:00 PM XML Configuratio... 2 KB Ahrq.Reporting.dll 11/26/2014 2:00 PM Application extens... 373 KB AHRQ\_MapIT\_2015\_Installer 11/26/2014 2:00 PM Windows Installer ... 11,502 KB Antlr3.Runtime.dll 11/26/2014 2:00 PM Application extens... 101 KB 11/26/2014 2:00 PM Application extens... 13 KB 11/26/2014 2:00 PM XML Document 121,535 KB BooleanParser.dll MapperData 11/26/2014 2:00 PM XML Document 121,535 KB Microsoft.ReportViewer.Common.dll 11/26/2014 2:00 PM Application extens... 6,242 KB Microsoft.ReportViewer.DataVisualization.dll 11/26/2014 2:00 PM Application extens... 3,785 KB Microsoft.ReportViewer.ProcessingObjectModel.dll 11/26/2014 2:00 PM Application extens... 90 KB 11/26/2014 2:00 PM Application extens... 536 KB Microsoft.ReportViewer.WinForms.dll Double click to open. Or right click and select "run as administrator". Or use your desktop icon.



# Demonstration of MapIT We will map the codes you are most familiar with in your program. Single Lookup You can look up by word or code Batch Lookup I will create text file in the demo Output Excel, Word, PDF

#### Summary

- Tool is available and FREE.
- Easy to map legacy to new codes.
- Easy to map new codes to legacy.
- After mapping, it is important
  - □ To refer to the codebook instruction, coding guidelines and Coding Clinic frequently asked questions, and clinical advisement.
  - □ To discuss which code(s) would capture the information for your project
- Allow your team to focus on discussions on which code(s) needed for the project.
- □ Allow your program to move forward to other activities:
  - Upgrading system format.
  - □ Testing ICD-10 codes in the test environment.
  - □ Create report and compare to the legacy reports.

31

# Questions?



Mapping Tool is available at: http://www.qualityindicators.ahrq.gov/resources/Toolkits.aspx