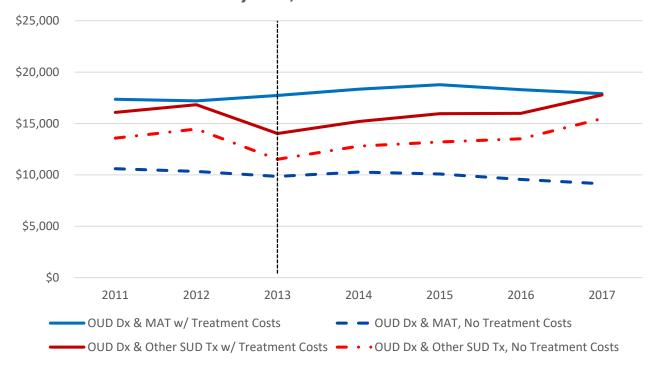


Opioid Use Disorder: Treatment and Incarceration

MARY KATE MOHLMAN, PHD, MS
HEALTH SERVICES RESEARCHER
DEPARTMENT OF VERMONT HEALTH ACCESS

Expenditures and Utilization

Expenditures Including and Excluding Treatment Costs, Unadjusted, Per Member Per Year

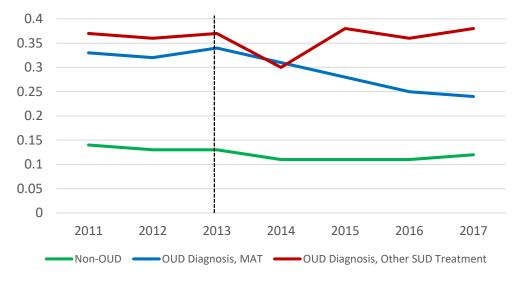


OUD = Opioid Use Disorder;

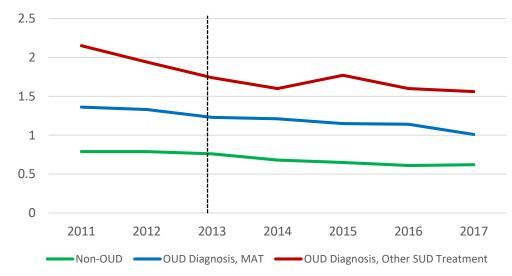
SUD = Substance Use Disorder

MAT = medication-assisted treatment; Tx = Treatment

Inpatient Hospitalizations, Per Member Per Year

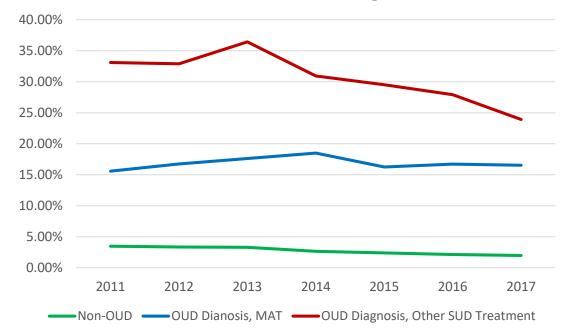


Emergency Department Visits Per Member Per Year



Rates of Incarceration by Treatment Type

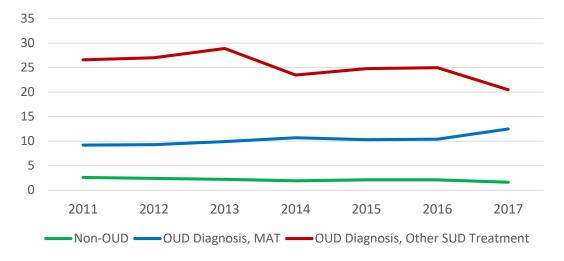
Percent Incarcerated During Year



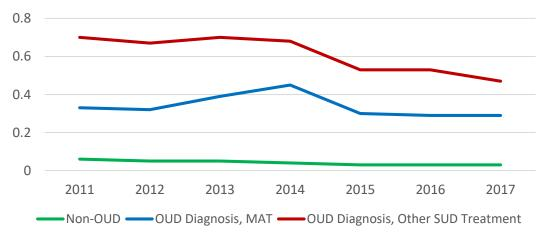
OUD = Opioid Use Disorder
MAT = medication-assisted treatment

SUD = Substance Use Disorder

Average Number of Days Incarcerated, Per Member Per Year



Average Episodes of Incareration, Per Member Per Year



Evaluation: Data Sources and Methodology

Vermont's All-Payer Claims Database

- Medicaid members age 18-64
 - Including Dually-Eligible
- Opioid Use Disorder diagnosis
 - 2 diagnoses on separate occasions over the past 24 months.
- Stratification by treatment
 - Medication-assisted treatment (MAT), including psycho-social supports
 - Other non-MAT forms of substance use disorder treatment

Vermont's Department of Corrections Offender Management System

- Linked to APCD data,
 - Used jacket and booking numbers to follow individuals and incarceration episodes, respectively
- Reviewed incarceration episodes only, not community supervision



