### Social Determinants of Health Captured by Claims Data: A Comparison of Clinical Profiles

#### Michele Filoon, RHIA, CCS-P Manager of Clinical Analytics

November 6, 2019





### **FAIR Health at a Glance**







#### Unique Origins

Established as a conflictfree, independent, national nonprofit public charity Broad Mission

To bring transparency and integrity to healthcare costs and health insurance information

#### Multi-Stakeholder Solutions

Fulfills mission with robust data products and custom analytics, award-winning consumer tools and research/policy-making platform



# **The FAIR Health Private Claims Repository**

# 29+ Billion

# Medical and Dental Claims from 2002 to the Present

Updated on a monthly basis

# 150+ Million

#### Covered Lives



# Regions in the United States



# **Insights into the Private Claims Repository**

#### Coverage

- All 50 states and District of Columbia
- US Territories Puerto Rico, US Virgin Islands

#### **60+ Contributors**

- National and regional payors
- Third-party administrators

#### **Private Insurance Claims**


- Fully insured and self-insured/ERISA plans
- Cover 75 percent of privately insured US population

#### **Quality Testing and Control**

- Data validated with expert-vetted tests for completeness, volume, accuracy, etc.
- Recognized statistical outlier methodologies exclude excessively low and high values that distort distribution



# **Neutral Crossroads**





## **FAIR Health White Papers**

January 2017	Novembe	r 2017	March 2018	
Obesity and Type 2 Diabetes as Documented In Private Claims Data Spotlight on This Growing Issue among the Nation's Youth	Food Allergy in the Recent Trends An Analysis of Private	and Costs	Healthcare Indicators™ and FH Medical Price Index™ View of Place of Service Trends and Medical Pricing	
FAIR Health From Your Source Coursest 2027 AND Headth Inc.	Copyright 2017, FAIR Health, Inc.	All rights reserved.	Copyright 2016, FARR Health, Inc. All rights reserved.	
	April 2019 WHITE PAPER	May 2019 WHITE PAPE	July 2019 ER WHITE PAPE	ER
FH N	ealthcare Indicators <sup>®</sup> and Iedical Price Index <sup>®</sup> 2019 v of Place of Service Trends and Medical Pricing	Spotlight on National Behavioral Healt Trends A 10-Year Window into Key Mental Health and Substance Abu Indicators	A Multilayered Analysis of Telehealth Use How This Emerging Venue of Care Is Affecting the Healthcare Landscape	re
	Second Se	FAIR Health Know Your Source	FAIR Health Know Your Source	



6

# What Are Social Determinants of Health (SDoH)?

- "Healthy People 2020 defines social determinants of health as conditions in the environments in which people live, learn, work, play, worship, and age that affect a wide range of health, functioning, and quality-of-life outcomes and risks."
- "Resources that enhance quality of life can have a significant influence on population health outcomes. Examples of these resources include safe and affordable housing, access to education, public safety, availability of healthy foods, local emergency/health services, and environments free of life-threatening toxins."

"Social Determinants of Health: Know What Affects Health—Frequently Asked Questions," Centers for Disease Control and Prevention, last updated February 7, 2018, <u>https://www.cdc.gov/socialdeterminants/faqs/index.htm</u>.



# Why Study SDoH?

- Enables providers to better understand patients
- Helps providers have better communication with patients about conditions and behavior affecting their health
- Assists in achieving health equity in which everyone can achieve optimal health regardless of social circumstances
- Allows for more comprehensive care
- Helps to improve overall health outcomes



# Methodology

- Three years of data (2016–2018)
- Longitudinal dataset
- Selected claims with ICD-10 diagnosis codes for relevant SDoH
   ICD-10: Z55-Z65
- Analyzed data by patient demographics:
  - o Age
  - o Gender
  - o Rural/Urban
- SDoH Diagnoses Analyzed
  - Problems Related to Primary Support Group, including Family Circumstances
  - Problems Related to Upbringing

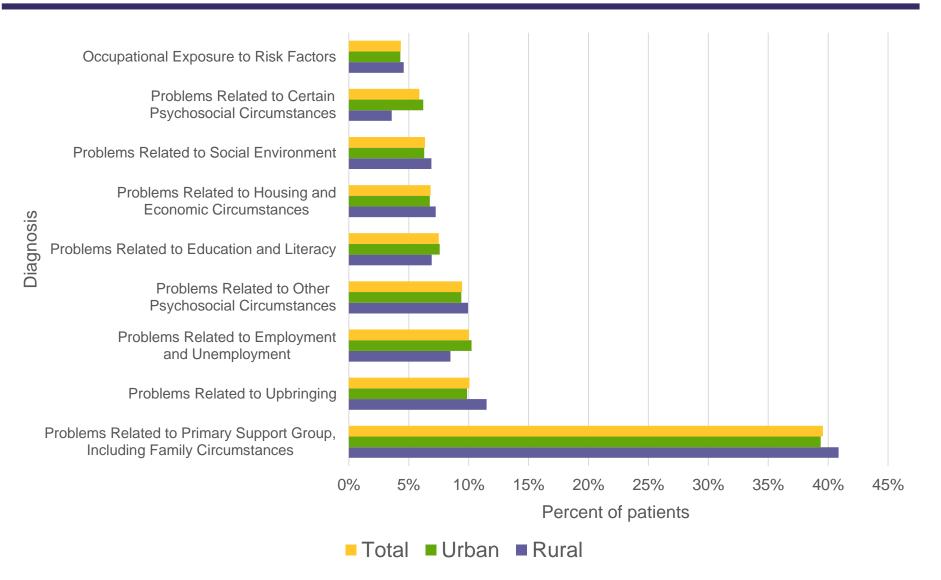


## **Findings**

What do the claims data show?



## **SDoH by Rural and Urban Indicator**



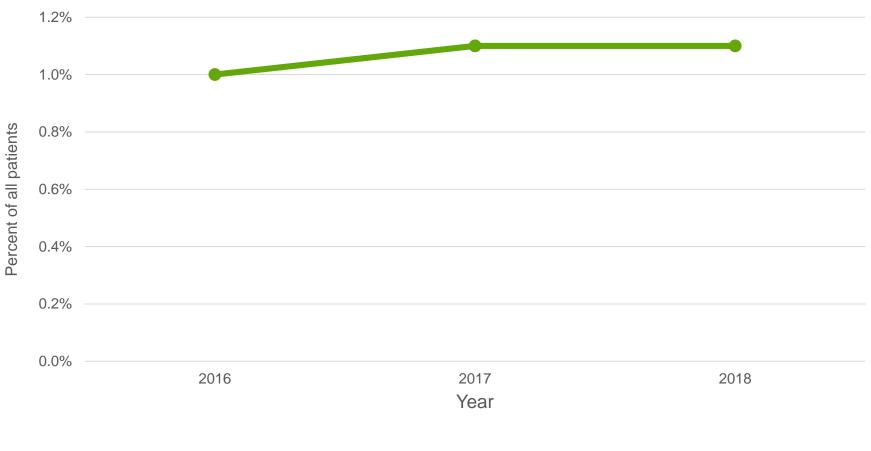


#### Patients with SDoH Diagnoses as a Percentage of all Patients





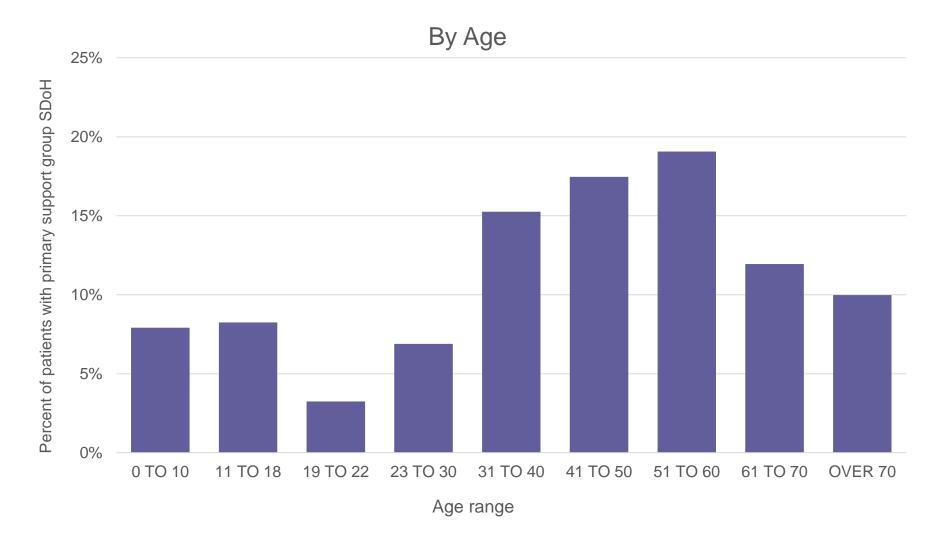
#### Percent of Patients with Other Problems Related to Primary Support Group as a Percentage of all Patients



Other Problems Related to Primary Support Group, Including Family Circumstances

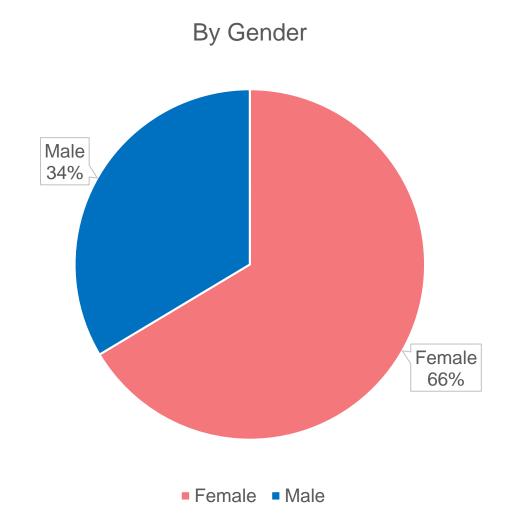


#### Problems Related to Primary Support Group, including Family Circumstances



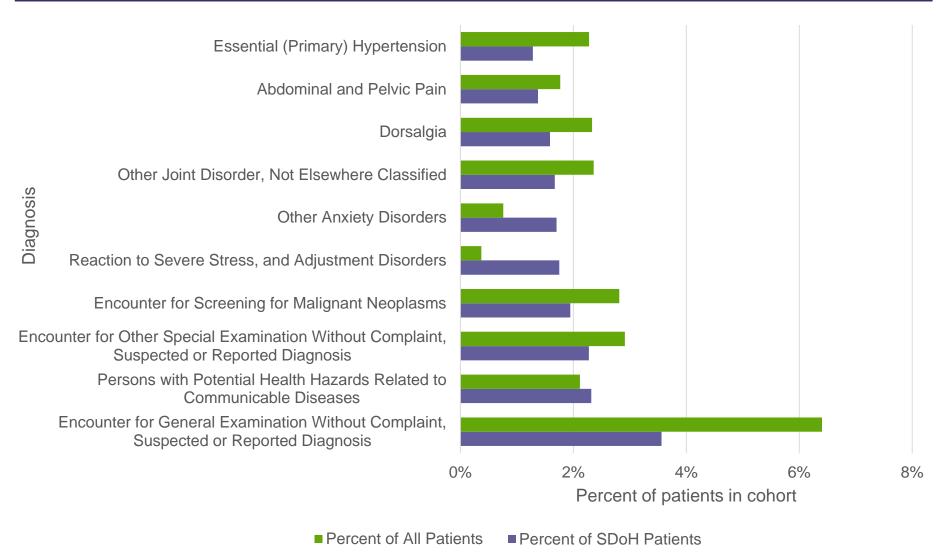


#### Problems Related to Primary Support Group, including Family Circumstances



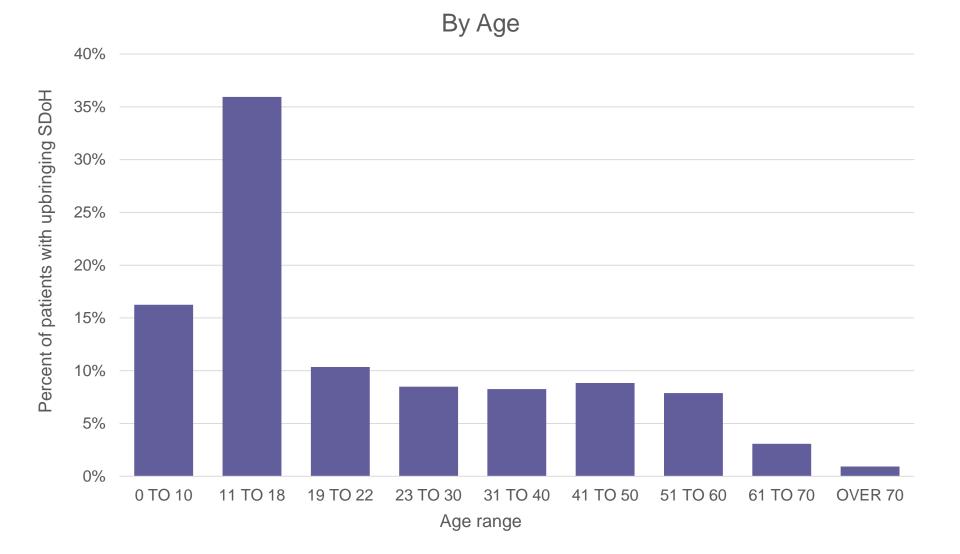


#### Problems Related to Primary Support Group vs. All Patients: Top Diagnoses



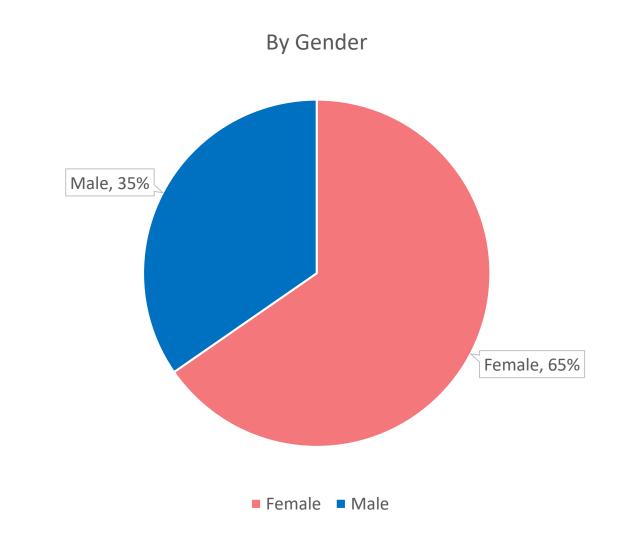
**J**AIR Health

## **Problems Related to Upbringing**



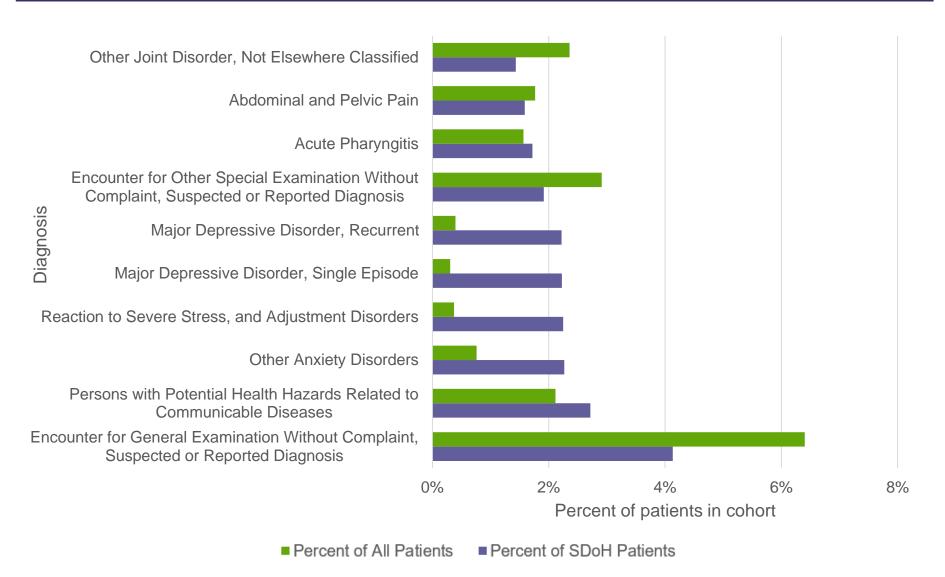


## **Problems Related to Upbringing**





#### Problems Related to Upbringing vs. All Patients: Top Diagnoses



FAIR Health FH

## Takeaways

- The SDoH diagnosis codes are increasingly being included on medical claims.
- Claims data can be used to support analyses of the populations with identified SDoH.
- Key trends are beginning to form:
  - Problems related to social supports, upbringing and economic stability are the top three most common SDoH being documented.
  - Women are more likely to be associated with a SDoH diagnosis.
  - SDoH are being identified during general checkups.
    - Of note, anxiety-related diagnoses and SDoH relationship



### **Questions/Discussion**



#### Michele Filoon Manager of Clinical Analytics

# For more information, contact 646-741-9026 or mfiloon@fairhealth.org.

